Umbrella Kemoved

cover plate closes flush with the pavement socket is flush with the pavement. pavement on a footing so that the top of the After removal of the umbrella, the socket The pavement socket is installed under the

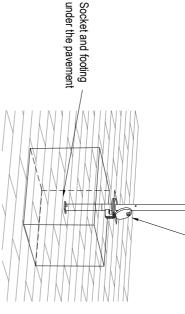
Umbrella Spigot Installed

umbrellas to be used with no alteration to them. cover plate is locked onto the spigot cleat with a padlock. in place. The use of a spigot allows the standard Porta When the umbrella spigot is installed into the socket the open This provides security for the umbrella and locks the umbrella

no alterations needed to fit to the socket spigot.

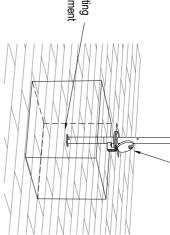
These Porta Series models are supplied as standard with The models suitable for the socket are the P21 and P32

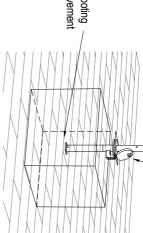
Umbrella Installed - Typical Arrangement



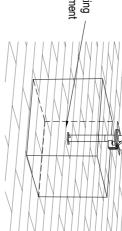
Architectural Umbrella P21, P32


Pavement Socket with spigot





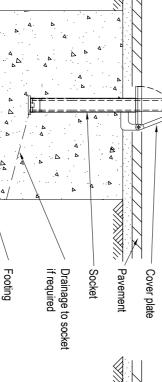


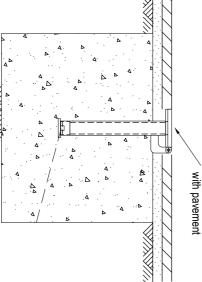




Umbrella pole

Padlock or similar





Typical Detail - Umbrella Installed and Removed

Architectural Umbrellas Pavement Socket (Porta)

INST-PPS-07.10 sales@birdairumbrellas.com

Birdair Inc. Installation